Revised: 04/29/2025

Number: 305



Originally Issued: 03/21/2014

EVALUATION REPORT

Valid Through: 03/31/2026

NO-BURN[®], INC. **1255 High Street** Wadsworth, Ohio 44281 (800) 989-8577 www.noburn.com

NO-BURN[®] PLUS, PLUS THB, THB SPRAY SEALTM, ORIGINAL, AND ORIGINAL MIH

CSI Division:

09 00 00 FINISHES

CSI Sections: 09 96 46 Intumescent Paints 09 96 43 Fire-Retardant Coatings

1.0 SCOPE OF EVALUATION

1.1 Compliance to the following codes & regulations:

- 2024, 2021, 2018, 2015, 2012, and 2009 International Building Code[®] (IBC)
- 2024, 2021, 2018, 2015, 2012, and 2009 International Residential Code[®] (IRC)
- 2024, 2021, 2018, 2015, 2012, and 2009 International Existing Building Code[®] (IEBC)
- 2024, 2021, 2018, 2015, 2012, and 2009 International Mechanical Code[®] (IMC)

1.2 Properties assessed:

- Surface-burning characteristics ٠
- Interior finishes
- Alternative thermal barrier assemblies
- Alternative ignition barrier assemblies
- Class II vapor retarder •
- Fire resistance
- See Section 6.0 for standards and criteria evaluated to

2.0 PRODUCT USE

No-Burn[®] coatings comply with the IBC[®], IRC[®], IEBC[®], and IMC[®] for use in new and existing buildings. Applied to the substrates listed in Tables 1 through 9 of this report, No-Burn[®] coatings provide the following attributes:

- 1. Surface-burning characteristics and interior finish in accordance with Section 3.2 of this report.
- 2. Alternative thermal barrier assemblies in accordance with Section 3.3 of this report.
- 3. Alternative ignition barrier assemblies in accordance with Section 3.4 of this report.
- 4. Fire resistance performance in accordance with Sections 3.5 and 3.6 of this report.

- 5. Class II Vapor Retarder in accordance with Section 3.7 of this report.
- 6. Use in Types I-IV Construction in accordance with Section 3.9 of this report.

3.0 PRODUCT DESCRIPTION

3.1 Product Information

3.1.1 No-Burn[®] Original and No-Burn[®] Original Mih are transparent, water-based liquids, packaged in 5-gallon (18.9 L) pails and 55-gallon (208 L) drums. The coatings have a shelf life of two years when stored in unopened containers between 40°F and 90°F (4.4°C and 32.2°C). No-Burn[®] Original and No-Burn[®] Original Mih shall be mixed with a power mixing wand or equivalent at or between 500-900 RPM for a mixing time of 5 minutes per container.

3.1.2 No-Burn[®] Plus, No-Burn[®] Plus ThB and No-Burn[®] ThB Spray SealTM are white, water-based latex liquids, which exhibit intumescent properties when exposed to elevated temperatures and flame, packaged in 5-gallon (18.9 L) pails and 55-gallon (208 L) drums. No-Burn[®] Plus, has a shelf life of two years when stored in unopened containers between 40°F and 90°F (4.4°C and 32.2°C). No-Burn® Plus ThB and No-Burn® ThB Spray SealTM have a shelf life of 1 year when stored in unopened containers between 40°F and 90°F (4.4°C and 32.2°C). No-Burn[®] Plus shall be mixed with a power mixing wand or equivalent at or between 500-1500 RPM for a mixing time of 5 minutes per container. No-Burn[®] Plus ThB and ThB Spray SealTM shall be mixed with a power mixing wand or equivalent of 800 to 1,200 RPM for a mixing time of 5 minutes per container.

3.2 Surface-Burning Characteristics: As shown in Table 1 of this report, No-Burn® Plus, No-Burn® Plus ThB, No-Burn® Original, and No-Burn® Original Mih provide a Class A interior finish when applied to the specified substrates. When tested in accordance with ASTM E84 or UL 723, the listed coatings provide flame spread indices complying with ranges set forth for interior finishes in IBC[®] Section 803.1 of the 2024, 2021, 2018, 2015, 2012, and 2009 IBC[®], Section R302.9 of the 2024, 2021, 2018, 2015, 2012, and 2009 IRC[®], Section 602.3.7 of the 2024 IMC, and Section 602.2.1 of the 2021, 2018, 2015, 2012, and 2009 IMC®.

3.3 Alternative Thermal Barrier Assemblies: No-Burn[®] Plus ThB, when applied to spray-applied polyurethane foam insulation listed in Table 2 of this report, may be installed without a prescriptive 15-minute thermal barrier in accordance with Section 2603.9 of the 2024, 2021, 2018, and 2015 IBC[®], Section 2603.10 of the 2012 IBC[®], and Section 2603.4 of the 2009 IBC[®]; Section R303.6 of the 2024 IRC[®], Section R316.6 of the 2021, 2018, 2015, and 2012 IRC[®], and Section R316.4 of the 2009 IRC[®].



The product described in this Uniform Evaluation Service (UES) Report has been evaluated as an alternative material, design or method of construction in order to satisfy and comply with the intent of the provision of the code, as noted in this report, and for at least equivalence to that prescribed in the code in quality, strength, effectiveness, fire resistance, durability and safety, as applicable, in accordance with Section 104.2.3 of the 2024 IBC and Section 104.11 of previous editions. This document shall only be reproduced in its entirety.

Copyright © 2025 by International Association of Plumbing and Mechanical Officials, All rights reserved, Printed in the United States, Ph: 1-877-4/ESRPT • Fax: 909.472.4171 web: www.uniform-es.org • 4755 East Philadelphia Street, Ontario, California 91761-2816 - USA



Originally Issued: 03/21/2014

Revised: 04/29/2025

Valid Through: 03/31/2026

For Class II Vapor Retarder and Thermal Barrier Assemblies, Section 3.7 (Table 6) of this report applies.

The assemblies noted in Table 2 of this report meet the wall and ceiling finish requirements of Sections 803.1 and 803.4 of the 2024, 2021, 2018, 2015, 2012, and 2009 IBC[®]; Sections R302.9 and R302.10.1 of the 2024, 2021, 2018, 2015, 2012, and 2009 IRC®. Also, as shown in Table 2 of this report, No-Burn[®] Plus provides an alternative thermal barrier assembly for walls and ceilings when applied to Structural Insulated Panels (SIPs) with a maximum combined thickness of $12^{3}/_{8}$ inches (314 mm), consisting of a composite of nominal 111/2-inch (292 mm) thick expanded polystyrene foam plastic core, (1.0 pcf [16 kg/m³] density) sandwiched between two ⁷/₁₆-inch-thick (11 mm) oriented strand board (OSB) sheets in accordance with Section 2603.9 of the 2024, 2021, 2018, and 2015 IBC[®], Section 2603.10 of the 2012 IBC[®], Section 2603.4 of the 2009; Section R303.6, Section R316.6 of the 2021, 2018, 2015, and 2012 IRC®, and Section R316.4 of the 2009 IRC[®].

3.4 Alternative Ignition Barrier Assemblies: No-Burn[®] Plus ThB, when applied to the spray-applied polyurethane foam insulations listed in Table 3 of this report, may be installed in an attic or crawl space without a prescriptive ignition barrier in accordance with Sections 2603.4.1.6 of the 2024, 2021, 2018, 2015, 2012, and 2009 IBC®, Sections R303.5.3 and R303.5.4 of the 2024 IRC®, and Sections R316.5.3 and R316.5.4 of the 2021, 2018, 2015, 2012, and 2009 IRC[®]. As shown in Table 3 of this report, ZIP System[®] R-Sheathing (ER-0482) may be installed in an attic or crawl space without a prescriptive ignition barrier. ZIP System[®] R-Sheathing (Insulating Sheathing) consists of ⁷/₁₆-inch-thick (11 mm) ZIP System[®] Wall Sheathing with a layer of maximum 1 inch thick (25.4 mm) rigid polyisocyanurate foam plastic board laminated to its interior face using PVA adhesive. The ZIP System[®] Wall Sheathing is OSB complying with U.S. DOC PS 2 for wood structural panels as Exposure 1 with a 24/0, 24/16, or Wall 24 span rating and is overlaid on the exterior side with a Grade D water-resistive barrier. The foam plastic insulation boards have a nominal density of 2.0 pcf (32 kg/m^3) , compressive strengths of 22 psi (152 kPa) and 20 psi (138 kPa), respectively, vapor permeance of less than 1.1 perms, flame-spread indices of 75 or less and smokedeveloped indices of 450 or less. The ZIP System[®] R- Sheathing panels are nominally 4 feet (1219 mm) wide by 8, 9, 10, 11, or 12 feet (2438, 2743, 3048, 3353, or 3658 mm) long and have square-finished-edge or machined-edge profile.

No-Burn[®] Plus ThB may be installed in an attic or crawl space without a prescriptive ignition barrier when all of the following conditions are met:

- Entry to the attic or crawl space is only to repair, maintain, and service utilities, and no storage is permitted.
- There are no interconnected attic or crawl space areas.

- Air in the attic or crawl space is not circulated to other parts of the building.
- Attic ventilation is provided when required by Section 1202.2 of the 2024, 2021 and 2018 IBC[®] and Section 1203.2 of the 2015, 2012, and 2009 IBC[®] or Section R806 of the 2024, 2021, 2018, 2015, 2012, and 2009 IRC[®], except when air impermeable insulation is permitted in unvented attics in accordance with Section R806.5 of the 2024, 2021, 2018, 2015, and 2012 IRC[®], and Section R806.4 of the 2009 IRC[®]. Under-floor (crawl space) ventilation is provided, when required, by Section 1202.4 of the 2015 IBC[®], Section 1203.3 of the 2012 and 2009 IBC[®] or Section R408.1 of the 2024, 2021, 2018, 2015, 2012, and 2009 IRC, as applicable.
- The foam plastic insulation is limited to the maximum thickness and density tested, shown in <u>Table 3</u> of this report.
- Combustion air is provided in accordance with Section 701 of the 2024, 2021, 2018, 2015, 2012, and 2009 IMC[®].

For Class II Vapor Retarder and Ignition Barrier Assemblies, Section 3.7 (Table 6) of this report applies.

3.5 Fire Resistance (Table 4): As shown in Table 4 of this report, No-Burn[®] Plus provides fire resistance to engineered wood framing members or components when applied to both sides of the web and top and bottom flanges and the interior facing side of the subfloor, once the components are installed, as an alternative to the 2-by-10 dimension lumber prescribed in Section R302.13, Exception 4 of the 2021, 2018, and 2015 IRC[®] and Section R501.3, Exception 4 of the 2012 IRC[®]. At a minimum, the assembly shall be constructed with the framing members or components in accordance with Table 4 of this report affixed to the rim board with 16d common or 10d box nails or fasteners in accordance with Table R602.3(1) of the 2024, 2021, 2018, and 2015 IRC[®], or 8d nails or fasteners in accordance with the 2012 and 2009 IRC®, $^{23}/_{32}$ inch thick (18.2 mm) tongue-and-groove oriented strand board subfloor affixed with 8d common nails or fasteners in accordance with Table R602.3(1).

3.6 Fire Resistance (Table 5): As shown in <u>Table 5</u> of this report, No-Burn[®] Plus provides fire resistance to engineered wood framing members or components when applied to both sides of the web and top and bottom flanges, once the components are installed, as an alternative to the 2-by-10 dimension lumber prescribed in Section R302.13, Exception 4 of the 2024, 2021, 2018, and 2015 IRC[®], and Section R501.3, Exception 4 of the 2012 IRC[®].

3.7 Class II Vapor Retarder, Alternative Thermal Barrier and Alternative Ignition Barrier Coating (Tables 2, 3, and 6): No-Burn[®] ThB Spray Seal when applied to spraypolyurethane foam insulation listed in Table 2, Table 3, and in accordance with Table 6, may be installed as a Class II vapor retarder in accordance with Sections 1202.3 and 1404.3 of the 2024, 2021 and 2018 IBC[®], Sections 1203.3 and



Originally Issued: 03/21/2014

Revised: 04/29/2025

Valid Through: 03/31/2026

1405.3 of the 2015 IBC[®], and Section 1405.3 of the 2012 and 2009 IBC[®], and Sections R702.7 and R806 of the 2024, 2021, 2018, 2015, 2012, and 2009 IRC[®], without a prescriptive 15-minute thermal barrier in accordance with Section 3.3 of this report or without a prescriptive ignition barrier in accordance with Section 3.4 of this report. The approved Class II vapor retarder, thermal barrier assemblies, or ignition barrier assemblies are in accordance with Table 6.

3.8 Foam Plastic in Plenums as Interior Finish or Interior Trim (Table 2): No-Burn[®] Plus ThB, when applied to sprayapplied polyurethane foam insulation listed in <u>Table 2</u> of this report, may be installed as an interior finish or interior trim in plenums as required by Section 2603.7 of the 2024, 2021, 2018, 2015, 2012, and 2009 IBC[®], Section 602.2.1.6 of the 2021, 2018, 2015 IMC[®], and Section 602.2.1.5 of the 2012 and 2009 IMC[®].

3.9 Exterior Walls in Types I, II, III, and IV Construction (Tables 7, 8, and 9): No-Burn[®] Plus ThB, when applied to spray-applied polyurethane foam insulation listed in Table 7, Table 8, and Table 9, may be installed in or on exterior walls of buildings of Type I, II, III, and IV construction complying with Section 2603.5 of the 2024, 2021, 2018, 2015, 2012, and 2009 IBC[®], and as described in this section. The maximum thickness of the foam plastic installed on the exterior of the sheathing or installed in stud cavities shall be as described in Table 7, Table 8, and Table 9, as applicable.

3.10 Accelerated Weathering and Durability: No-Burn ThB Spray Seal showed no deleterious effects such as discoloration, cracking, crazing, or delamination when exposed to an equivalent of 6 months of UV, irradiance, and 88 hours of condensation at 50°C of accelerated weathering and durability in accordance with Cycle 1 of ASTM G154.

4.0 DESIGN AND INSTALLATION

4.1 General: The coatings shall be field-applied to substrates in accordance with this report and the No-Burn[®], Inc. published processes. When coatings are applied in accordance with Section 3.5 or Section 3.6 for Fire Resistance, the applicator shall be certified by No-Burn[®], Inc. Copies of this report and the No-Burn[®], Inc. instructions shall be available at the job site. Where conflicts occur, the more restrictive shall govern. Before and during coating application, substrate surfaces shall be dry, clean, and free from loose debris, dirt, grease, oil, and all prior coating materials such as paint, stains, and sealers. The substrate shall not have, nor have been exposed to, treatments, chemicals, coatings, etc. Visual observation of the applied coatings varies. Opaque coatings will result in a distinctive white color. Transparent coatings may result in a distinctive color dye on the substrate. For verification of the wet applied thickness, a standard painter's thickness gauge shall be used during the application. The finished dry mil thickness will be 0.40-0.70 times the wet mil thickness. When verification of transparent coatings is required by the building official, field testing shall be conducted as follows: flame from a propanefueled torch shall be applied to the coated area and to a sample of uncoated substrate for a minimum of 10 seconds. The presence of the coating shall be observable through the comparison of the reactions of the coated and uncoated substrates to the flame.

The coatings shall be applied only to the specific substrates listed in <u>Tables 1</u> through 9 of this report. Immediately before placing the coatings, the applicator shall verify the moisture content of the substrates, as applicable, in accordance with <u>Table 1</u>, <u>Table 2</u> (SIPs only), <u>Table 4</u>, or <u>Table 5</u> of this report. Substrates shall be in their final position in the building, directly exposed to the interior, protected from the weather, in conditioned and unconditioned locations. Surface and ambient temperatures before and during application shall be 40°F (4.4°C) minimum. Surface temperatures shall not exceed 100°F (37.7°C) during application. Cure time is 24 hours minimum.

The coatings shall be applied at an application rate set forth in <u>Table 1</u>, <u>Table 2</u>, <u>Table 3</u>, <u>Table 4</u>, <u>Table 5</u>, <u>Table 6</u>, <u>Table 7</u>, <u>Table 8</u>, <u>or Table 9</u> of this report by spraying, roller, or brush. When coatings are applied in accordance with Section 3.5 and <u>Table 4</u> or Section 3.6 and <u>Table 5</u> of this report, the frequency of thickness measurements with a wet film thickness gauge during the application of each coat shall be at a minimum, measured once every 100 ft² (9.29 m²) of surface area.

4.2 Design: No-Burn[®] Plus, No-Burn[®] Plus ThB, No-Burn[®] ThB Spray SealTM, No-Burn[®] Original, and No-Burn[®] Original Mih, shall be applied in one coat and may be overcoated with latex paint manufacturer's instructions.

5.0 LIMITATIONS

The No-Burn[®] coatings described in this report comply with, or are suitable alternatives to what is specified in those codes listed in Section 1.0 of this report, subject to the following conditions:

5.1 The coatings shall be applied in accordance with this report, the manufacturer's instructions, and the applicable code. In the event of a conflict between the manufacturer's instructions and this report, the more restrictive shall prevail.

5.2 Application is limited to the substrates listed in <u>Tables 1</u> through 9 of this report.

5.3 When coatings are applied in accordance with Section 3.5, Section 3.6, or Section 3.7 of this report for Fire Resistance, the coatings shall be applied prior to the installation of mechanical, electrical, and plumbing components.

5.4 When coatings are applied in accordance with Section 3.5, Section 3.6, or Section 3.7 of this report for Fire Resistance, the No-Burn[®] qualified applicator shall affix a No-Burn[®], Inc. issued label, shown in Figure 1 of this report,



Originally Issued: 03/21/2014

Revised: 04/29/2025

Valid Through: 03/31/2026

to the substrate where the coating has been applied; at a minimum, one No-Burn[®], Inc. issued label shall be affixed every $10,000 \text{ feet}^2 (929.03 \text{ m}^2)$ of floor area.

5.5 When coatings are applied in accordance with Section 3.5, Section 3.6, or Section 3.7 of this report for Fire Resistance, an installation certificate as shown in Figure 2 of this report shall be completed by the certified applicator and submitted to the building official and No-Burn[®], Inc.

5.6 No-Burn[®] coatings shall be applied to areas within the weatherproofing membrane or surfaces not exposed to weather, where the substrate's in-service dry-use moisture content conditions are expected to be at or less than the recommended levels in accordance with <u>Table 1</u>, <u>Table 2</u> (SIPs only), <u>Table 4</u>, or <u>Table 5</u> of this report.

5.7 Other inspections may be required when determined to be necessary by the building official in accordance with Section R109.1.5 of the 2024, 2021, 2018, 2015, 2012, and 2009 IRC[®]. Special inspection shall be required when determined to be necessary by the building official in accordance with Section 1705.1.1 of the 2024, 2021, 2018, 2015, and 2012 IBC[®], or Section 1704.15 of the 2009 IBC[®]. A statement of special inspection in accordance with Section 1704.2.3 of the 2024, 2021, 2018, 2015, and 2012 IBC[®], or Section 1705, and 2012 IBC[®], or Section 1705 of the 2009 shall be submitted.

5.8 The coatings are manufactured in Sandusky, Ohio.

6.0 SUBSTANTIATING DATA

6.1 Data in accordance with the IAPMO UES Evaluation Criteria for Field-Applied Fire Protective Coatings (EC017) adopted February 2014 (editorially revised February 2023).

6.2 Data in accordance with ICC-ES AC377 Acceptance Criteria for Spray-Applied Foam Plastic Insulation, dated June 2023, including test reports in accordance with Appendix X of AC377.

6.3 Data in accordance with ICC-ES AC456 Acceptance Criteria for Fire-Protective Coatings Applied to Spray-Applied Foam Plastic Insulation Installed Without a Code-Prescribed Thermal Barrier, dated October 2015, (editorially revised January 2021).

6.4 Date in accordance with IAPMO ES1000 Standard for Building Code Compliance of Spray-Applied Polyurethane Foam, published August 2020.

6.5 Data in accordance with ICC 1100-18 Standard for Sprayapplied Polyurethane Foam Plastic Insulation.

6.6 Reports of fire tests conducted in accordance with ASTM D8391, ASTM E84, ASTM E119, NFPA 285, NFPA 286 (AC377, Appendix X), UL 723, and UL 1715.

6.7 Report of testing for water vapor transmission in accordance with ASTM E96, desiccant method.

6.8 Report of UV exposure testing on No-Burn[®] ThB Spray SealTM in accordance with Cycle 1 of ASTM G154.

6.9 Third-party engineering analysis for extension of NFPA 285 results.

6.10 Third-party engineering analysis of NFPA 286 results.

6.11 Test Reports are from laboratories in compliance with ISO/IEC 17025.

7.0 IDENTIFICATION

Containers of the coatings are identified by a label affixed on product packaging. The label shall include the No Burn[®], Inc., name and address, product name, batch number, expiration date, application instructions, name or logo of the inspection agency, and the Evaluation Report Number (ER-305) to identify the products recognized in this report. A die-stamp label may also substitute for the label. Either IAPMO UES Mark of Conformity may also be used as shown below:



IAPMO UES ER-305

8.0 STATEMENT OF RECOGNITION

This evaluation report describes the results of research completed by IAPMO Uniform Evaluation Service on No-Burn[®] Plus ThB, No-Burn[®] ThB Spray SealTM, No-Burn[®] Original, and No-Burn[®] Original Mih, to assess conformance to the codes shown in Section 1.0 of this report and serves as documentation of the product certification. Coatings are produced at locations noted in Section 5.8 of this report under a quality control program with periodic inspection under the supervision of IAPMO UES.

For additional information about this evaluation report please visit www.uniform-es.org or email us at info@uniform-es.org



Originally Issued: 03/21/2014

Revised: 04/29/2025

Valid Through: 03/31/2026

NO-BURN[®] INSTALLATION LABEL

\bigcirc
Product Name:
Certified Applicator Number:
X0000000NB0000
IAPMO UES ER 305
www.noburn.com

FIGURE 1

	TABLE 1 - CLASS A INTERIOR FINISH										
SUBSTRATE	MAX. MOISTURE	NO-BURN [®] PRODUCT NAME ¹									
	CONTENT Plus ²		Plus ThB	Original	Original Mih						
Douglas Fir	19%	6 mils wet (4 mils dry) 275 sq. ft. per gallon	NR	5mils wet (2 mils dry) 300 sq. ft. per gallon	NR						
Red Oak	19%	6 mils wet (4 mils dry) 275 sq. ft. per gallon	NR	NR	NR						
Oriented Strand Board	16%	8 mils wet (5 mils dry) 200 sq. ft. per gallon	8mils wet(5mils dry) 200 sq. ft. per gallon	5 mils wet (2 mils dry) 300 sq. ft. per gallon	NR						
Southern Yellow Pine	19%	NR	NR	NR	5 mils wet (2 mils dry) 300 sq. ft. per gallon						
Hardboard Masonite	16%	8 mils wet (5 mils dry) 200 sq. ft. per gallon	NR	NR	NR						

For SI: 1 mil = 0.0254 mm, 1 square foot per gallon = 0.025 square meter per liter

 ^1NR = Not Recognized $^2\text{Coating}$ may be overcoated with up to seven coats of latex paint with a pH of 7 to 8



Creative Polymer Solutions Accufoam 2.0 HFO Closed Cell Foam

Elastochem Specialty Chemicals insulthane 450 NM Open Cell Foam

Dynamo 500 Open Cell Spray Foam

Dynamo ECO2000 HFO Closed Cell Spray Foam

® Originally Issued: 03/21/2014	Rev	vised: 04/29	9/2025	Val	id Thro	ugh: 03/	31/2026	
TABLE 2 – ALTERNATIVE	THERMAL	BARRIER	ASSEMBLI	ES⁵ (cont	inued on	next 3 pag	ges)	
		MAXIMUM	MAXIMUM THICKNESS (in)	APPLIC				
	NO-BURN [®]	THICKNESS (in)	Ceilings,		NSTALLED SS (mils)		ETICAL	Evaluation
SUBSTRATE	PRODUCT NAME	Walls & Vertical Surfaces	Underside of Roof Sheathing/ Rafters & Floors	Wet Film	Dry Film	Square Feet Per Gallon	Gallons Per	Report ^{1, 4}
AMBIT Ambi-Seal 5.0 Open Cell Spray Foam	Plus ThB ²	9	14	14	9	115	0.87	CCRR-0393
AMBIT Ambi-Tite 201 (245fa) Closed Cell Spray Foam	Plus ThB ²	8	12	14	9	115	0.87	ESR-4426
AMBIT Ambi-Tite 204 HFO Closed Cell Spray Foam	Plus ThB ²	8	12	14	9	115	0.87	ESR-4427
AMD Diamondback Closed Cell Spray Foam	Plus ThB ²	6.5	9.5	16	11	100	1.0	ESR-4438
Alpha Polymers AP 100 (OC) Open Cell Spray Foam	Plus ThB ²	9	14	14	9	115	0.87	CCRR-0483
Alpha Polymers AP 200 245fa (CC) Closed Cell Spray Foam	Plus ThB ²	8	12	14	9	115	0.87	ESR-5241
Alpha Polymers AP 210 HFO (CC) Closed Cell Spray Foam	Plus ThB ²	8	12	14	9	115	0.87	ESR-5242
BASF Enertite G Open Cell Spray Foam	Plus ThB ²	8	14	14	9	115	0.87	CCRR-1032
BASF Enertite X Open Cell Spray Foam	Plus ThB ²	8	14	14	9	115	0.87	CCRR-1032
BASF Enertite Max Open Cell Spray Foam	Plus ThB ²	8	14	14	9	115	0.87	CCRR-1032
BASF Spraytite SP Closed Cell Spray Foam	Plus ThB ²	6	8	14	9	115	0.87	CCRR-103
BASF Spraytite 158 Closed Cell Spray Foam	Plus ThB ²	6	8	14	9	115	0.87	CCRR-103
BASF Spraytite 178 Closed Cell Spray Foam	Plus ThB ²	6	8	17	11	94	1.06	CCRR-103
BASF Spraytite 81206 Closed Cell Spray Foam	Plus ThB ²	6	8	17	11	94	1.06	CCRR-103
BASF Walltite US Closed Cell Spray Foam	Plus ThB ²	6	8	17	11	94	1.06	CCRR-103
BASF Spraytite Comfort Closed Cell Spray Foam	Plus ThB ²	6	8	14	9	115	0.87	CCRR-037
BASF Spraytite Comfort XL Closed Cell Spray Foam	Plus ThB ²	6	8	14	9	115	0.87	CCRR-037
BASF Spraytite LWP-L Closed Cell Spray Foam	Plus ThB ²	6	8	14	9	115	0.87	CCRR-037
BASF Walltite LWP Closed Cell Spray Foam	Plus ThB ²	6	8	14	9	115	0.87	CCRR-037
BASF Walltite MAX Closed Cell Spray Foam	Plus ThB ²	6	8	14	9	115	0.87	CCRR-037
BASF Walltite ONE Closed Cell Spray Foam	Plus ThB ²	6	8	14	9	115	0.87	CCRR-037
BASF Walltite XL Closed Cell Spray Foam	Plus ThB ²	6	8	14	9	115	0.87	CCRR-0374
BASF Wallitie Plus Closed Cell Spray Foam	Plus ThB ²	6	8	14	9	115	0.87	CCRR-037
Carlisle SealTite Pro Open Cell Spray Foam	Plus ThB ²	8.5	14	14	9	115	0.87	ER-624
Carlisle SealTite Pro XTR Open Cell Spray Foam	Plus ThB ²	8.5	14	14	9	115	0.87	ER-906
Carlisle Foamsulate 50 ES Open Cell Spray Foam	Plus ThB ²	8.5	14	14	9	115	0.87	ER-907
Carlisle Foamsulate 50 HY Open Cell Spray Foam	Plus ThB ²	8.5	14	14	9	115	0.87	ER-540
· · · ·	Plus ThB ²	8.5	14	14	9	115	0.87	ER-623
Carlisle SealTite Pro High Yield Open Cell Spray Foam Carlisle Foamsulate 50 Open Cell Spray Foam	Plus ThB ²	8.5	14	14	9	115	0.87	ER-023 ER-351
Carlisle SealTite Pro No Mix Open Cell Spray Foam	Plus ThB ²	8.5	14	14	9	115	0.87	ER-551
Carlisle Seal Lite Pro No Mix Open Cell Spray Foam	Plus ThB ² Plus ThB ²	6.5 6.5	9.5	14	9	115	0.87	ER-616
Carlisle Foamsulate Closed Cell Spray Foam	Plus ThB ² Plus ThB ²	6.5	9.5	14	9	115	0.87	ER-621
Carlisle SealTite Pro HFO Closed Cell Spray Foam	Plus ThB ²	8.5	14	14	9	115	0.87	ER-720
Carlisle Foamsulate HFO 2.0 Closed Cell Spray Foam	Plus ThB ²	8.5	14	14	9	115	0.87	ER-841
Carlisle SealTite Pro One Zero Closed Cell Spray Foam	Plus ThB ²	6.5	9.5	14	9	115	0.87	ER-640
Carlisle Foamsulate HFO Closed Cell Spray Foam	Plus ThB ²	6.5	9.5	14	9	115	0.87	ER-650
Central Urethane X-Press Seal 200 Closed Cell Spray Foam	Plus ThB ² Plus ThB ²	6.5 8	9.5	14	9		0.87	ER-834
	Plus ThB ² Plus ThB ²	0 10	10	14	9	115 115		
Creative Polymer Solutions Accufoam OC Open Cell Spray Foam							0.87	ER-699
Creative Polymer Solutions Accufoam CC Closed Cell Spray Foam	Plus ThB ²	7.5	9.5	14	9	115	0.87	ER-699

7.5

10

8

10

9.5

14

10

14

14

14

14

14

9

9

9

9

115

115

115

115

0.87

0.87

0.87

0.87

ER-833

CCRR-0491

CCRR-0491

CCRR-0396


Plus ThB²

Plus ThB²

Plus ThB²

Plus ThB²






Revised: 04/29/2025

Valid Through: 03/31/2026

TABLE 2 (continued) –	ALTERN	ATIVE THE	RMAL BARF	RIER AS	SEMBL	IES.		
		MAYIMUM	MAXIMUM	APPLIC	ATION OF N	O-BURN® CO	ATING	
SUBSTRATE	NO-BURN [®] PRODUCT	MAXIMUM THICKNESS (in) Walls	THICKNESS (in) Ceilings, Underside	MINIMUM II THICKNE		THEOR APPLICAT	ETICAL ION RATE	Evaluation
	NAME	& Vertical Surfaces	of Roof Sheathing/Rafters & Floors	Wet Film	Dry Film	Square Feet Per Gallon	Gallons Per 100 Square Feet	Report ^{1,4}
Elastochem Specialty Chemicals Insulthane 200 Evolution ccSPF	Plus ThB ²	8	10	14	9	115	0.87	CCRR-0396
Elastochem Specialty Chemicals Insulthane Extreme ccSPF	Plus ThB ²	8	10	14	9	115	0.87	CCRR-0396
Elastochem Specialty Chemicals Insulthane Extreme Plus ccSPF	Plus ThB ²	8	10	14	9	115	0.87	CCRR-0396
Enverge/Gaco EZSpray F4500 Open Cell Spray Foam	Plus ThB ²	12	16	14	9	115	0.87	CCRR-1107
Enverge/Gaco 183M Closed Cell Spray Foam	Plus ThB ²	6.5	9	14	9	115	0.87	CCRR-1002
Enverge/Gaco OnePass F1850 Closed Cell Spray Foam	Plus ThB ²	6.5	9.5	14	9	115	0.87	CCRR-1043
Enverge/Gaco OnePass HFO F1860 Closed Cell Spray Foam	Plus ThB ²	6	9.5	14	9	115	0.87	ER-859
Enverge/Gaco OnePass Low GWP F1880 Closed Cell Spray Foam	Plus ThB ²	9	12.5	14	9	115	0.87	CCRR-1106
Enverge/SES EasySeal 0.5 Open Cell Spray Foam	Plus ThB ²	10	14	14	9	115	0.87	ER-492
Enverge/SES SucraSeal Open Cell Spray Foam	Plus ThB ²	9	14	14	9	115	0.87	ER-787
Enverge/SES Nexseal 2.0 Closed Cell Spray Foam	Plus ThB ²	6	9.5	14	9	115	0.87	ER-374
Enverge/SES Nexseal 2.0 LE Closed Cell Spray Foam	Plus ThB ²	6	9.5	14	9	115	0.87	ER-374
FireStable StableBase Max R HFO Closed Cell Spray Foam	Plus ThB ²	7.5	9.5	14	9	115	0.87	ER-877
Foam Supplies genfoam™ Open Cell Spray Foam	Plus ThB ²	8.5	14	14	9	115	0.87	CCRR-0389
Foam Supplies genX™ Open Cell Spray Foam	Plus ThB ²	8.5	14	14	9	115	0.87	CCRR-0390
Foam Supplies ecostar™ Closed Cell Spray foam	Plus ThB ²	6.5	9.5	14	9	115	0.87	CCRR-0388
General Coatings Ultra-Thane 050 Open Cell Spray Foam	Plus ThB ²	8.5	14	14	9	115	0.87	CCRR-0358
General Coatings Ultra-Thane 050 Max Open Cell Spray Foam	Plus ThB ²	8.5	14	14	9	115	0.87	CCRR-0358
General Coatings Ultra-Thane 050 Max Pro Open Cell Spray Foam	Plus ThB ²	8.5	14	14	9	115	0.87	CCRR-0358
General Coatings Ultra-Thane 050X Open Cell Spray Foam	Plus ThB ²	8.5	14	14	9	115	0.87	CCRR-0362
General Coatings Ultra-Thane 170 Closed Cell Spray Foam	Plus ThB ²	6.5	9.5	14	9	115	0.87	CCRR-0345
General Coatings Ultra-Thane 202 Closed Cell Spray Foam	Plus ThB ²	6.5	9.5	14	9	115	0.87	CCRR-0345
General Coatings Ultra-Thane 202 High-Lift Closed Cell Spray Foam	Plus ThB ²	6.5	9.5	14	9	115	0.87	CCRR-0345
General Coatings Ultra-Thane 202 MAX Closed Cell Spray Foam	Plus ThB ²	6.5	9.5	14	9	115	0.87	CCRR-0345
General Coatings Ultra-Thane 205 HFO Closed Cell Spray Foam	Plus ThB ²	8	12	14	9	115	0.87	CCRR-0375
General Coatings Ultra-Thane 205 HFO High Lift Closed Cell Spray Foam	Plus ThB ²	8	12	14	9	115	0.87	CCRR-0375
General Coatings Ultra-Thane 205 HFO MAX Closed Cell Spray Foam	Plus ThB ²	8	12	14	9	115	0.87	CCRR-0375
General Coatings Ultra-Thane 205 HFO Premium Closed Cell Spray Foam	Plus ThB ²	8	12	14	9	115	0.87	CCRR-0375
Genyk Elite 2.0 Closed Cell Spray Foam	Plus ThB ²	6	10	14	9	115	0.87	ESR-5150
Green Valley Products GVP500 NM Open Cell Spray Foam	Plus ThB ²	10	14	16	10	100	1.0	ER-910
Green Valley Products GVP 2.0 HFO Closed Cell Spray Foam	Plus ThB ²	7	10	16	10	100	1.0	ER-917
Huntsman Premium Icynene OC No-Mix Open Cell Spray Foam	Plus ThB ²	8 1/2	14	14	9	115	0.87	ESR-5499
Huntsman Premium Icynene Classic 45 Open Cell Spray Foam	Plus ThB ²	6	14	16	11	100	1.0	ESR-5498
Huntsman Premium Icynene Ultra 50 Open Cell Spray Foam	Plus ThB ²	8	14	16	11	100	1.0	ESR-5497
Huntsman Premium Icynene Classic 75 Open Cell Spray Foam	Plus ThB ²	6	14	16	11	100	1.0	ESR-5495
Huntsman Premium Icynene High-R 80 Open Cell Spray Foam	Plus ThB ²	8	14	16	11	100	1.0	ESR-5494
Huntsman Premium Icynene HFO 200 Closed Cell Spray Foam	Plus ThB ²	6.5	9.5	16	11	100	1.0	ER-926
Huntsman Premium Icynene HFO Max Closed Cell Spray Foam	Plus ThB ²	6.5	9.5	16	11	100	1.0	ESR-5496
Huntsman (Demilec) Sealection 500 Open Cell Spray Foam	Plus ThB ²	8	14	16	11	100	1.0	CCRR-1063
Huntsman (Demilec) Sealection NM Open Cell Spray Foam	Plus ThB ²	8	14	16	11	100	1.0	ESR-2668
Huntsman (Demilec) Agribalance Open Cell Spray Foam	Plus ThB ²	8	14	16	11	100	1.0	ESR-2600
Huntsman (Demilec) Heatlok HFO High Lift Closed Cell Spray Foam	Plus ThB ²	6.5	9.5	16	11	100	1.0	ESR-4073
Huntsman (Demilec) Heatlok HFO Pro Closed Cell Spray Foam	Plus ThB ²	6.5	9.5	16	11	100	1.0	ER-565
Huntsman (Demilec) Heatlok XT-s Closed Cell Spray Foam	Plus ThB ²	6.5	9.5	16	11	100	1.0	ESR-3824
Huntsman (Demilec) Heatlok XT-w Closed Cell Spray Foam	Plus ThB ²	6.5	9.5	16	11	100	1.0	ESR-3883





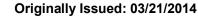
Revised: 04/29/2025

Valid Through: 03/31/2026

TABLE 2 (continued) -		ATIVE THE	RMAL BARF	RIER AS	SEMBL	IES		
		MAXIMUM	MAXIMUM	APPLIC	ATION OF N	IO-BURN® CO	ATING	
	NO-BURN [®]	THICKNESS (in)	THICKNESS (in) Ceilings, Underside					Evaluation
SUBSTRATE	PRODUCT NAME	Walls & Vertical	of Roof	THICKNE	:55 (mils)		SS (mils) Gallons Per	Report ^{1,4}
		Surfaces	Sheathing/Rafters & Floors	Wet Film	Dry Film	Square Feet Per Gallon	100 Square Feet	
Huntsman (Demilec) Heatlok ECO Closed Cell Spray Foam	Plus ThB ²	6.5	9.5	16	11	100	1.0	ESR-3198
Huntsman (Demilec) Heatlok HFO EZ Closed Cell Spray Foam	Plus ThB ²	6.5	9.5	16	11	100	1.0	ER-871
Huntsman (Icynene) Classic Open Cell Spray Foam	Plus ThB ²	6	14	16	11	100	1.0	ESR-1826
Huntsman (Icynene) Classic Ultra Open Cell Spray Foam	Plus ThB ²	6	14	16	11	100	1.0	ESR-1826
Huntsman (Icynene) Classic Ultra Select Open Cell Spray Foam	Plus ThB ²	6	14	16	11	100	1.0	ESR-1826
Huntsman (Icynene) Classic Plus Open Cell Spray Foam	Plus ThB ²	6	14	16	11	100	1.0	ESR-1826
Huntsman (Icynene) No Mix Open Cell Spray Foam	Plus ThB ²	8 1/2	14	14	9	115	0.87	CCRR-1123
Huntsman (Icynene) ProSeal Closed Cell Foam	Plus ThB ²	4	8	14	9	115	0.87	ESR-3500
Huntsman (Icynene) ProSeal LE Closed Cell Foam	Plus ThB ²	4	8	14	9	115	0.87	ESR-3500
Huntsman (Icynene) ProSeal Eco Closed Cell Foam	Plus ThB ²	4	8	14	9	115	0.87	ESR-3493
Huntsman (Icynene) ProSeal HFO Closed Cell Foam	Plus ThB ²	4	8	14	9	115	0.87	CCRR-1108
Huntsman (Icynene) ProSeal HFO CW Closed Cell Foam	Plus ThB ²	4	8	14	9	115	0.87	CCRR-1108
Huntsman (Icynene) MD-C-200 Closed Cell Foam	Plus ThB ²	4	8	14	9	115	0.87	ESR-3199
Huntsman (Lapolla) Foam-Lok FL 450 Open Cell Spray Foam	Plus ThB ²	6	14	16	11	100	1.0	ESR-4242
Huntsman (Lapolla) Foam-Lok FL 500 Open Cell Spray Foam	Plus ThB ²	8 1/2	14	14	9	115	0.87	CCRR-1091
Huntsman (Lapolla) Foam-Lok FL 750 Open Cell Spray Foam	Plus ThB ²	6	14	16	11	100	1.0	ESR-4322
Huntsman (Lapolla) Foam-Lok FL 2000-3G Closed Cell Spray Foam	Plus ThB ²	6	9	10	9	115	0.87	ESR-3198
Huntsman (Lapolla) Foam-Lok FL 2000-4G Closed Cell Spray Foam	Plus ThB ²	6	9	14	9	115	0.87	CCRR-1025
Huntsman (Lapolla) Foam-Lok FL 2000 Closed Cell Spray Foam	Plus ThB ²	6	9	14	9	115	0.87	ESR-2629
ICP Handi-Foam HVLP LD Open Cell Spray Foam	Plus ThB ²	8	14	14	9	115	0.87	CCRR-1124
ICP Handi-Foam HVLP MD Closed Cell Spray Foam	Plus ThB ²	12	14	14	9	115	0.87	ER-728
Innovative Polymer Systems IPS 2000 HFO Closed Cell Spray Foam	Plus ThB ²	8	10	14	9	115	0.87	CCRR-0510
Johns Manville JM Corbond Open Cell Spray Foam	Plus ThB ²	8	14	14	9	115	0.87	CCRR-1079
Johns Marville JM Corbond HY Open Cell Spray Foam	Plus ThB ²	8	14	14	9	115	0.87	CCRR-1079
Johns Marville JM Corbond III Closed Cell Spray Foam	Plus ThB ²	6	8	14	9	115	0.87	ER-146
Johns Marville JM Corbond IV Closed Cell Spray Foam	Plus ThB ²	6	8	14	9	115	0.87	ER-146
Johns Marville JM Corbond MCS Closed Cell Spray Foam	Plus ThB ²	6	8	14	9	115	0.87	ESR-3159
Natural Polymers Natural-Therm Light Open Cell Spray Foam	Plus ThB ²	8	12	14	11	100	1.0	ER-589
Natural Polymers Ultra-Pure Open Cell Spray Foam	Plus ThB ²	8	12	16	11	100	1.0	ER-801
Natural Polymers Natural-Therm® Zero Closed Cell Spray Foam	Plus ThB ²	12	14	10	9	115	0.87	ER-527
Natural Polymers Natural-Therm 2.0 Closed Cell Spray Foam	Plus ThB ²	12	14	14	9	115	0.87	ER-336
Natural Polymers Natural-Therm 2.0 HFO Closed Cell Spray Foam	Plus ThB ²	12	14	14	9	115	0.87	ER-714
Natural Polymers Ultra Pure Closed Cell Spray Foam	Plus ThB ²	12	14	14	9	115	0.87	ER-800
NCFI InsulStar Light 12-008 Open Cell Spray Foam	Plus ThB ²	8.5	14	14	9	115	0.87	CCRR-0323
NCFI InsulStar Light 12-000 Open Cell Spray Foam	Plus ThB ²	8.5	14	14	9	115	0.87	CCRR-0323
NCFI InsulStar 1.7 HFO Smart SPFClosed Cell Spray Foam	Plus ThB ²	8.5	14	14	9	115	0.87	ER-667
NCFI InsulStar HFO Smart SPFClosed Cell Spray Foam	Plus ThB ²	8.5	14	14	9	115	0.87	ER-667
NCFI InsulStar 11-036 Closed Cell Spray Foam	Plus ThB ²	8.5	14	14	9	115	0.87	ER-340
NCFI InsulBloc Smart SPFClosed Cell Spray Foam	Plus ThB ²	8.5	14	14	9	115	0.87	ER-667
NCFI InsulBioc 11-037 Closed Cell Spray Foam	Plus ThB ²	8.5	14	14	9	115	0.87	ER-340
	Plus ThB ²	7.5	9.5					
NSF Polymers CC OG HFC Closed Cell Spray Foam	Plus ThB ²	7.5	9.5	14	9	115	0.87	ER-869
NSF Polymers R-Max Closed Cell Spray Foam	Plus ThB ²	8.5	9.5	14	9 9	115	0.87 0.87	ER-868 CCRR-0490
Nu-Wool Nu-Seal 0.5 Open Cell Spray Foam Nu-Wool Nu-Seal 2.0 HFO Closed Cell Spray Foam	Plus ThB ²	8	14	14 14	9	115 115	0.87	CCRR-0490 CCRR-0490
	Plus ThB ²	8	12		9	115	0.87	CCRR-0490
Nu-Wool Nu-Seal Plus Closed Cell Spray Foam	FIUS TIID"	0	12	14	э	115	0.07	UURR-0490

UES

EVALUATION REPORT



Revised: 04/29/2025

Valid Through: 03/31/2026

TABLE 2 (continued) –		ATIVE THE	RMAL BARF		SEMBL	IES		
		MAYIMUM	MAXIMUM	APPLIC	ATION OF N	IO-BURN® CO	DATING	
SUBSTRATE	NO-BURN [®] PRODUCT	MAXIMUM THICKNESS (in) Walls	THICKNESS (in) Ceilings, Underside	MINIMUM II THICKNE		THEOR APPLICAT	ETICAL FION RATE	Evaluation
	NAME	& Vertical Surfaces	of Roof Sheathing/Rafters & Floors	Wet Film	Dry Film	Square Feet Per Gallon		Report ^{1,4}
Polycon PC 450 Open Cell Spray Foam	Plus ThB ²	10	14	14	9	115	0.87	ER-965
Polycon PC 2000 Closed Cell Spray Foam	Plus ThB ²	7	10	14	9	115	0.87	ER-964
PSI Staycell 505 Open Cell Spray Foam	Plus ThB ²	8.5	14	14	9	115	0.87	QAI B1020
PSI Staycell 508 Open Cell Spray Foam	Plus ThB ²	8.5	14	14	9	115	0.87	QAI B1020
PSI Staycell 504-2 Closed Cell Spray Foam	Plus ThB ²	8.5	14	14	9	115	0.87	QAI B1020
Quadrant Performance EnviroSeal HFO Closed Cell Spray Foam	Plus ThB ²	8	10	14	9	115	0.87	ER-854
Quadrant Performance EnviroSeal HFO MB Closed Cell Spray Foam	Plus ThB ²	8	10	14	9	115	0.87	ER-854
Quadrant Performance EnviroSeal CC Platinum Max Spray Foam	Plus ThB ²	8	10	14	9	115	0.87	ER-945
Spray Foam Genie SFG 1.7 CC	Plus ThB ²	8.5	14	14	9	115	0.87	ER-924
Spray Foam Genie SFG 2.0 CC	Plus ThB ²	8.5	14	14	9	115	0.87	ER-924
SWD Quik-Shield 108 Open Cell Spray Foam	Plus ThB ²	8	14	14	9	115	0.87	CCRR-1051
SWD Quik-Shield 108YM Open Cell Spray Foam	Plus ThB ²	8	14	14	9	115	0.87	CCRR-1051
SWD Quik-Shield GOBLIN Closed Cell Spray Foam	Plus ThB ²	5	8	14	9	115	0.87	CCRR-0507
SWD Quik-Shield 112XC Closed Cell Spray Foam	Plus ThB ²	5	8	14	9	115	0.87	CCRR-1011
SWD Quik-Shield 118 Closed Cell Spray Foam	Plus ThB ²	5	8	14	9	115	0.87	CCRR-1093
SWD Quik-Shield 133 Closed Cell Spray Foam	Plus ThB ²	9	12.5	14	9	115	0.87	CCRR-0368
SWD Quik-Shield 144 Closed Cell Spray Foam	Plus ThB ²	5	8	14	9	115	0.87	CCRR-0391
SWD Quik-Shield YETI Closed Cell Spray Foam	Plus ThB ²	5	8	14	9	115	0.87	CCRR-0478
ThermoSeal OCX Open Cell Spray Foam	Plus ThB ²	8	14	16	11	100	1.0	CCRR-1095
ThermoSeal CCX Closed Cell Spray Foam	Plus ThB ²	6.5	9.5	16	11	100	1.0	ESR-4137
ThermoSeal 5G Closed Cell Spray Foam	Plus ThB ²	7	10	14	9	115	0.87	ER-698
ThermoSeal TS HFO Closed Cell Spray Foam	Plus ThB ²	7	10	14	9	115	0.87	ER-698
UPC 500 Open Cell Spray Foam	Plus ThB ²	8.5	14	14	9	115	0.87	CCRR-0358
UPC 500 Max Open Cell Spray Foam	Plus ThB ²	8.5	14	14	9	115	0.87	CCRR-0358
UPC 500 Max Pro Open Cell Spray Foam	Plus ThB ²	8.5	14	14	9	115	0.87	CCRR-0358
UPC 500 OCX Open Cell Spray Foam	Plus ThB ²	8.5	14	14	9	115	0.87	CCRR-0362
UPC 1.7 Closed Cell Spray Foam	Plus ThB ²	6.5	9.5	14	9	115	0.87	CCRR-0345
UPC 2.0 Closed Cell Spray Foam	Plus ThB ²	6.5	9.5	14	9	115	0.87	CCRR-0345
UPC 2.0 HL Closed Cell Spray Foam	Plus ThB ²	6.5	9.5	14	9	115	0.87	CCRR-0345
UPC 2.0 MAX Closed Cell Spray Foam	Plus ThB ²	6.5	9.5	14	9	115	0.87	CCRR-0345
UPC 2.0 Premium Closed Cell Spray Foam	Plus ThB ²	6.5	9.5	14	9	115	0.87	CCRR-0345
UPC 2.0 HFO Closed Cell Spray Foam	Plus ThB ²	8	12	14	9	115	0.87	CCRR-0375
UPC 2.0 HFO High Lift Closed Cell Spray Foam	Plus ThB ²	8	12	14	9	115	0.87	CCRR-0375
Xcelus XLS 500 NM Open Cell Spray Foam	Plus ThB ²	8	14	14	9	115	0.87	CCRR-0516
Xcelus XLS 1800 Closed Cell Spray Foam	Plus ThB ²	6	8	14	9	115	0.87	CCRR-0516
Xcelus XLS 200 Closed Cell Spray Foam	Plus ThB ²	8	10	14	9	115	0.87	CCRR-0397
Xcelus XLS 2000 Closed Cell Spray Foam	Plus ThB ²	8	10	14	9	115	0.87	CCRR-0397
Structural Insulated Panels (SIPs) ³	Plus ²	N/A	N/A	12	7	134	0.75	N/A

For SI: 1 mil = 0.0254 mm, 1 inch = 25.4 mm, 1 gal = 3.79 L, 1 square foot per gallon = 0.025 square meter per liter, 1 gallon per 100 square feet = 0.4 liter per square meter

¹ Use of No-Burn[®] Plus ThB for use with any insulation product listed herein is conditional upon that insulation product's compliance to AC377 in an evaluation report by an approved evaluation entity. Users shall independently verify the current validity of any evaluation report referenced herein. ER-Evaluation Reports from IAPMO Uniform Evaluation Service, CCRR-Code Compliance Research Reports from Intertek, and ESR-Evaluation Service Reports from ICC-ES.

² No-Burn[®] Plus ThB or Plus may be overcoated or undercoated with latex paint with a pH of 7 to 8.

³ The maximum moisture content is limited to 16%.

⁴ Approval of the use of Plus ThB for use over any insulation product listed in Table 2 is subject to the insulation meeting the requirements in the appropriate evaluation report.

⁵ When coatings are applied in accordance with Table 2 of this report, the Spray Polyurethane Foam Insulation Certificate (SPFA-148), or a spray polyurethane foam insulation

manufacturer insulation certificate, may be completed by the intumescent coating installer and submitted upon request.



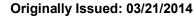


Revised: 04/29/2025

Valid Through: 03/31/2026

TABLE 3 – ALTERNAT	IVE IGNITION BA	ARRIER AS	SEMBLIES ² [c	ontinued	on next p	age]	
		MAXIMUM	MAXIMUM	APF	LICATION O	F NO-BURN® C	OATING
	NO-BURN [®] PRODUCT	THICKNESS (in) Walls,	THICKNESS (in) Ceilings,	-	NSTALLED	THEORETICAL	
SUBSTRATE	NAME ¹	Vertical Surfaces &	Underside of Roof Sheathing/Rafters &		SS (mils)		TION RATE Gallons Per 100
		Attic Floors	Floors	Wet Film	Dry Film	Per Gallon	Square Feet
AMBIT Ambi-Seal 5.0 Open Cell Spray Foam	Plus ThB	9	14	6	4	267	0.37
BASF ENERTITE [®] G Open Cell Spray Foam	Plus ThB	11 ¼	16	6	4	267	0.37
BASF ENERTITE [®] Max Open Cell Spray Foam	Plus ThB	11 ¼	16	6	4	267	0.37
BASF SPRAYTITE [®] 158 Closed Cell Spray Foam	Plus ThB	8	8	6	4	267	0.37
BASF SPRAYTITE® SP Closed Cell Spray Foam	Plus ThB	8	8	6	4	267	0.37
BASF Spraytite Comfort Closed Cell Spray Foam	Plus ThB	8	8	6	4	267	0.37
BASF Spraytite Comfort XL Closed Cell Spray Foam	Plus ThB	8	8	6	4	267	0.37
BASF Spraytite LWP-L Closed Cell Spray Foam	Plus ThB	8	8	6	4	267	0.37
BASF SPRAYTITE® 178 and 81206 Closed Cell Spray Foam	Plus ThB	9 ¼	11 ¼	12	7	134	0.75
BASF WALLTITE [®] US Closed Cell Spray Foam	Plus ThB	9 ¼	11 ¼	12	7	134	0.75
BASF Walltite [®] LWP Closed Cell Spray Foam	Plus ThB	8	8	6	4	267	0.37
BASF Walltite [®] Plus Closed Cell Spray Foam	Plus ThB	8	8	6	4	267	0.37
BASF Walltite MAX Closed Cell Spray Foam	Plus ThB	8	8	6	4	267	0.37
BASF Walltite ONE Closed Cell Spray Foam	Plus ThB	8	8	6	4	267	0.37
Carlisle SealTite Pro Open Cell Spray Foam	Plus ThB	11 ¼	16	6	4	267	0.37
Carlisle Foamsulate 50 HY Open Cell Spray Foam	Plus ThB	11 ¼	16	6	4	267	0.37
Carlisle SealTite Pro XTR Open Cell Spray Foam	Plus ThB	11 ¼	16	6	4	267	0.37
Carlisle Foamsulate 50 ES Open Cell Spray Foam	Plus ThB	11 ¼	16	6	4	267	0.37
Carlisle SealTite Pro High Yield Open Cell Spray Foam	Plus ThB	11 ¼	16	6	4	267	0.37
Carlisle Foamsulate 50 Open Cell Spray Foam	Plus ThB	11 ¼	16	6	4	267	0.37
Carlisle SealTite Pro No Mix Open Cell Spray Foam	Plus ThB	11 ¼	16	6	4	267	0.37
Central Urethanes X-Press Seal 50 Open Cell Spray Foam	Plus ThB	10	14	6	4	267	0.37
Convenience Touch 'n Seal® 2.0 PCF Closed Cell Spray Foam	Plus ThB	2	2	8	5	200	0.5
Creative Polymer Accufoam Open Cell Spray Foam	Plus ThB	8	14	6	4	267	0.37
DAP Touch N' Seal Class I FR Closed Cell Spray Foam	Plus ThB	2	2	8	5	200	0.5
Enverge/Gaco EZSpray F4500 Open Cell Spray Foam	Plus ThB	12	16	6	4	267	0.37
Enverge/SES EasySeal .5 Open Cell Spray Foam	Plus ThB	12	18	5	3	320	0.31
Enverge/SES EasySeal ULD Open Cell Spray Foam	Plus ThB	10	16	6	4	267	0.37
Franklin Titebond Weathermaster Superfoam Closed Cell Spray	Plus ThB	2	2	10	6	160	0.63
Foam General Coatings Ultra-Thane 050 Open Cell Spray Foam	Plus ThB	8	12	6	4	267	0.37
General Coatings Ultra-Thane 050 Max Open Cell Spray Foam	Plus ThB	8	12	6	4	267	0.37
General Coatings Ultra-Thane 050 Max Open Cell Spray Foam General Coatings Ultra-Thane 050 Max Pro Open Cell Foam	Plus ThB	8	12	6	4	267	0.37
	Plus ThB	10	12	6	4		
Genyk Elite 50 Open Cell Spray Foam Green Valley Products GVP500 NM Open Cell Spray Foam	Plus ThB	10	14	6	4	267 267	0.37
, , ,	Plus ThB Plus ThB	N/A	N/A		6		0.37
Huber ZIP System® R-Sheathing Panel (R-3 & R-6)	Plus ThB Plus ThB	5 ½	14	10		160	0.63
Huntsman Premium Icynene Classic 45 Open Cell Spray Foam	-	5 ⁷² 9 ¹ ⁄ ₄	1	6	4	267	0.37
Huntsman Premium Icynene Ultra 50 Open Cell Spray Foam	Plus ThB	-	11 1/4	6	4	267	0.37
Huntsman Premium Icynene Classic 75 Open Cell Spray Foam	Plus ThB	8	14	6	4	267	0.37
Huntsman Premium Icynene High-R 80 Open Cell Spray Foam	Plus ThB	9 ½	11 ½	10	6	160	0.63
Huntsman (Demilec) SEALECTION® 500 Open Cell Spray Foam	Plus ThB	9 1/4	11 1/4	6	4	267	0.37
Huntsman (Demilec) Sealection NM Open Cell Spray Foam	Plus ThB	9 %	11 1/4	6	4	267	0.37
Huntsman (Demilec) Agribalance® Open Cell Spray Foam	Plus ThB	9 ½	11 ½	10	6	160	0.63
Huntsman (Icynene) Classic Open Cell Spray Foam	Plus ThB	5 ½	14	6	4	267	0.37
Huntsman (Icynene) Classic Ultra Open Cell Spray Foam	Plus ThB	5 ½	14	6	4	267	0.37





Revised: 04/29/2025

Valid Through: 03/31/2026

TABLE 3 (continued	d) – ALTERNATI		BARRIER A	SSEMB	_IES ²			
		MAXIMUM	MAXIMUM THICKNESS	APPLICATION OF NO-BURN® COATING				
SUBSTRATE	NO-BURN [®] PRODUCT NAME ¹	THICKNESS (in) Walls,	(in) Ceilings, Underside of Roof	MINIMUM I THICKNE		THEORETICAL APPLICATION RATE		
	NAME	Vertical Surfaces & Attic Floors	Sheathing/Rafters & Floors	Wet Film	Dry Film	Square Feet Per Gallon	Gallons Per 100 Square Feet	
Huntsman (Icynene) Classic Ultra Select Open Cell Spray Foam	Plus ThB	5 ½	14	6	4	267	0.37	
Huntsman (Icynene) Classic Plus Open Cell Spray Foam	Plus ThB	8	14	6	4	267	0.37	
Huntsman (Icynene) Prime Gold Open Cell Spray Foam	Plus ThB	5 ½	14	6	4	267	0.37	
Huntsman (Icynene) ProSeal Eco Closed Cell Spray Foam	Plus ThB	7 ¼	9 1⁄4	5	3	320	0.31	
Huntsman (Icynene) MD-C-200 Closed Cell Spray Foam	Plus ThB	11 ^¼	11 ¼	16	10	100	1.0	
Huntsman (Lapolla) FL 450 Open Cell Spray Foam	Plus ThB	5 ½	14	6	4	267	0.37	
Huntsman (Lapolla) FL 750 Open Cell Spray Foam	Plus ThB	8	14	6	4	267	0.37	
ICP Handi-Foam HVLP LD Open Cell Spay Foam	Plus ThB	11 ¼	16	6	4	267	0.37	
ICP Handi-Foam [®] E-84 Class 1(A) Closed Cell Spray Foam	Plus ThB	2	2	10	6	160	0.63	
Johns Manville JM Corbond NM Open Cell Spray Foam	Plus ThB	8	12	6	4	267	0.37	
Johns Manville JM Corbond HY Open Cell Spray Foam	Plus ThB	8	12	6	4	267	0.37	
Polycon PC 450 Open Cell Spray Foam	Plus ThB	10	14	6	4	267	0.37	
Polycon PC 500 Open Cell Spray Foam	Plus ThB	10	14	6	4	267	0.37	
Polycon PC 2000 Closed Cell Spray Foam	Plus ThB	7	10	6	4	267	0.37	
SWD Quik-Shield 106 Open Cell Spray Foam	Plus ThB	8	14	6	4	267	0.37	
ThermoSeal TS 360 Open Cell Spray Foam	Plus ThB	10	14	4	3	400	0.25	
ThermoSeal TS 500 Open Cell Spray Foam	Plus ThB	10	14	4	3	400	0.25	
ThermoSeal TS 800 Open Cell Spray Foam	Plus ThB	10	14	4	3	400	0.25	
ThermoSeal OCX Open Cell Spray Foam	Plus ThB	9 ½	11 ¼	6	4	267	0.37	
Tiger Foam [®] E-84 Fire Rated SPF Class 1 Spray Foam	Plus ThB	2	2	10	6	160	0.63	
UPC 500 Open Cell Spray Foam	Plus ThB	8	12	6	4	267	0.37	
UPC 500 Classic Open Cell Spray Foam	Plus ThB	8	12	6	4	267	0.37	
UPC 500 Max Open Cell Spray Foam	Plus ThB	8	12	6	4	267	0.37	
UPC 500 Max Pro Open Cell Spray Foam	Plus ThB	8	12	6	4	267	0.37	
Xcelus XLS 500 NM Open Cell Spray Foam	Plus ThB	11 ¼	16	6	4	267	0.37	
Xcelus XLS 500 NM Open Cell Spray Foam	Plus ThB	8	8	6	4	267	0.37	

For SI: 1 mil = 0.0254 mm, 1 inch = 25.4 mm, 1 gal = 3.79 L, 1 square foot per gallon = 0.025 square meter per liter, 1 gallon per 100 square feet = 0.4 liter per square meter

¹No-Burn[®] Plus or Plus ThB may be overcoated with latex paint with a pH of 7 to 8.

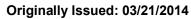
² When coatings are applied in accordance with Table 3, the Spray Polyurethane Foam Insulation Certificate (SPFA-148), or a spray polyurethane foam insulation manufacturer insulation certificate, may be completed by the intumescent coating installer and submitted upon request.

	TABLE 4 - FIRE RESISTANCE (Section 3.5 of this report includes additional details)									
	МАХ			MINIMU						
SUBSTRATE	MOISTURE	Minimum Depth (in)	Web Thickness (in)	Flange Depth x Width (in)	Moment (ft-lbs)	El x 10 ⁶ (in ² -lbs)	Vertical Shear (lbs)	NO-BURN [®] PLUS ¹		
l-joist: solid-sawn flange	16%	91⁄2	³ /8	1.5 x 2	2725	170	1475	15 mils wet (9 mils dry) 107 sq. ft. per gallon		
l-joist: structural composite lumber flange	16%	91⁄2	³ /8	1.125 x 2	2725	170	1475	15 mils wet (9 mils dry) 107 sq. ft. per gallon		
l-joist: structural composite lumber flange	16%	11 ⁷ /8	³ /8	1.125 x 1.75	3025	260	1625	15 mils wet (9 mils dry) 107 sq. ft. per gallon		

For SI: 1 mil = 0.0254 mm, 1 inch = 25.4 mm, 1 gal = 3.79 L, 1 lbf = 4.45 N, 1 ft-lb = 1.36 N-m, 1 square foot per gallon = 0.025 square meter per liter

¹No-Burn[®] Plus may be overcoated with latex paint with a pH of 7 to 8





Revised: 04/29/2025

Valid Through: 03/31/2026

	TABLE 5 - FIRE RESISTANCE (Section 3.6 of this report includes additional details)									
	МАХ			MINIMU						
SUBSTRATE	MOISTURE	Minimum Depth (in)	Web Thickness (in)	s Flange Depth Moment x Width (in) (ft-lbs) El x 10 ⁶ (in ² -lbs) V		Vertical Shear (lbs)	NO-BURN [®] PLUS ¹			
l-joist: solid-sawn flange	16%	91⁄2	³ /8	1.5 x 2.5	2800	198	1185	23 mils wet (14 mils dry) 70 sq. ft. per gallon		
l-joist: structural composite lumber	16%	11 ⁷ /8	³ /8	1.125 x 1.75	3025	260	1625	23 mils wet (14 mils dry) 70 sq. ft. per gallon		

For SI: 1 mil = 0.0254 mm, 1 inch = 25.4 mm, 1 gal = 3.79 L, 1 lbf = 4.45 N, 1 ft-lb = 1.36 N-m, 1 square foot per gallon = 0.025 square meter per liter 'No-Burn® Plus may be overcoated with latex paint with a pH of 7 to 8

TABLE 6 – CLASS II VAPOR RETARDER, THERMAL BARRIER OR IGNITION BARRIER									
		APF	LICATION OF N	IO-BURN® COAT	ſING				
SUBSTRATE	NO-BURN [®] PRODUCT	_	INSTALLED ESS (mils)	THEORETICAL APPLICATION RATE					
JUDJIKATE	NAME ¹	Wet Film	Dry Film	Square Feet Per Gallon	Gallons Per 100 Square Feet				
Spray Polyurethane Foams listed in Table 2 for Thermal Barrier Assemblies	ThB Spray Seal™	16 ¹	11	100	1.0				
Spray Polyurethane Foams listed in Table 3 for Ignition Barrier Assemblies	ThB Spray Seal [™]	16	11	100	1.0				

For SI: 1 mil = 0.0254 mm, 1 inch = 25.4 mm, 1 square foot per gallon = 0.025 square meter per liter, 1 gallon per 100 square feet = 0.4 liter per square meter ¹ BASF Spraytite 178, BASF Spraytite 81206, and BASF Walltite US Closed Cell Spray Foams require a minimum installed wet film thickness of 17 mils.

	TABLE 7– NFPA 285 COMPLYING EXTERIOR WALL ASSEMBLIES (Section 3.9 includes additional details) [continued on next page]							
Wall Component	Allowable Substitutions							
Base Wall Use any Item 1, 2, 3 or 4	 Cast Concrete Walls Concrete Masonry Units (CMU) Min. 20 GA, 1.5 in. x 3⁵/₈ in. deep or 6-inch-deep steel with ⁵/₈-inch Type X Gypsum Wallboard interior with long dimension perpendicular to the steel studs FRT wood studs spaced 24 inches OC (max.) with ⁵/₈-inch Type X Gypsum Wallboard interior 							
Floor Line Firestopping	Minimum 4-inch-thick, 4 pcf mineral fiber (wool) safing insulation in each framing cavity (thickness to match framing depth), at each floor line.							
Cavity or Interior Insulation Any Item 1 - 7	 None Any noncombustible insulation per ASTM E136 for Base Wall 3 or 4 Any Mineral Fiber (Board type Class A ASTM E84 faced or unfaced) for Base Wall 3 or 4 Any Fiberglass Batt Insulation (Class A Faced or Unfaced) for Base Wall 3 or 4. BASF WALLTITE US and SPRAYTITE COMFORT (3⁵/₈-inch maximum thickness)- cavity may be partially or fully filled, leaving a maximum 4-inch air cavity between the polyurethane foam insulation and the ⁵/₈-inch Type X Gypsum Wallboard for Base Wall 3 or 4. Use minimum ⁵/₈-inch exterior sheathing for the base wall BASF Enertite G- up to full stud cavity depth thickness for Base Wall 3 or 4 BASF WallTite LWP up to 5¹/₂ inches thick with up to 6-inch-deep studs. Note: For Cavity Insulations 5, 6, and 7, shall use fire stopping at floor lines and ⁵/₈-inch exterior gypsum sheathing except Item 7 may use ¹/₂-inch exterior gypsum sheathing. SPF shall be applied to the interior face of exterior gypsum sheathing of base wall 3 or 4 as the substrate and shall cover the cavity's width and the inside of the wall stud framing flange. 							
Exterior Sheathing	½-inch-thick fiberglass mat, exterior gypsum board with long dimension perpendicular to the Base Wall studs.							
WRB over Sheathing Use any Item 1 or 2	 None BASF MasterSeal AWB 660 or equivalent WRB with a lower heat release rate when tested to ASTM E1354 							
Z Girts Use Items 1, 2, or 3 for claddings requiring girts.	 Vertical or Horizontal metallic Z Horizontal Smart Ci-GreenGirt Horizontal Armatherm FRR Z Girt Note: Girt spacing shall be able to comply with the required wind load per the manufacturer's instructions. 							
WRB over Exterior Insulation	None							



Originally Issued: 03/21/2014

Revised: 04/29/2025

Valid Through: 03/31/2026

TABLE 7- NFPA 285 COMPLYING EXTERIOR WALL ASSEMBLIES (Section 3.9 includes additional details)

[continued]					
Wall Component	Allowable Substitutions				
	 Max. 3½-inch BASF WALLTITE LWP or WALLTITE US directly on the Exterior Sheathing coated with No-Burn Plus ThB (15 wet mils) + Behr Premium Plus Exterior Paint (6 wet mils) or equivalent exterior paint. Max. 3½-inch BASF WALLTITE LWP or WALLTITE US directly on the Exterior Sheathing coated with No-Burn ThB Spray Seal[™] (16 wet mils)⁵. 				
Exterior Insulation (Use Item 1 or 2)	Z-girts ^{1,4} may be oriented vertically or horizontally. Z-girts shall be made of No.20 Gauge galvanized steel with 4-inch web and 2-inch legs. Vertical Z-girts shall be installed on the Exterior Sheathing spaced 24 inches o.c. A horizontal Z-girt, with the outer leg oriented downward, shall be installed on the Exterior Sheathing at the top and bottom of the wall, and at each floor line as a through-wall flashing.				
	Closures ^{2,4} are made of a minimum No. 20 gauge aluminum with 3-inch web by 3-inch leg by 2-inch leg. Closures shall be installed over the Exterior Wall System around the perimeter of the wall at floor lines and around window openings. At the floor lines, J-trim and Z-flashings are utilized to finish the cut ends.				
	 Max. No. 20 Gauge aluminum or steel cladding oriented vertically or horizontally² Natural Stone Veneer – minimum 2 inches thick Brick – Nominal 4-inch clay brick with a maximum 2-inch air gap between exterior insulation and brick. Standard brick ties/anchors installed 24 inches o.c. vertically on each stud. 				
Exterior Cladding ⁴ Use any Item 1 – 9	 Cast Artificial Stone, such as Cultured Stone and Masonry, min. 1½ inches thick complying with AC51. Uninsulated Fiber Cement siding minimum. ¼ inches thick. Stucco ¾-inch minimum exterior cement plaster and lath. 				
Notes to the table on the next page	 7) Limestone 2-inch minimum using standard non-open joint installation. 8) Terra Cotta Cladding 1¼-inch minimum using standard installation technique. 9) Autoclaved-aerated-concrete (AAC) panels (minimum 1¹/₂ inches thick) Combining the Exterior Cladding² and Hat Channels³ creates an air cavity that allows for an overall maximum air cavity of 3 inches 				
Window Perimeter	No. 20 Gauge (0.032 inch) aluminum flashing (minimum)				

For SI: 1 mil = 0.0254 mm, 1 inch = 25.4 mm

¹ Drip caps made of minimum No. 20 Gauge aluminum shall be used. The drip caps shall be installed horizontally, at the top of the wall assembly, at the bottom of the wall assembly, and at openings using one minimum Type-S, #8 by ¾ in. long self-tapping pan-head screw on both the upper and lower flange of the Hat Channel.

When installed horizontally, the 3 in. leg is fastened to the Z-girts using one min. Type-S, #8 by 3/2" long self-tapping pan-head screw at each Z-girt location. When installed vertically, the 3 in. legs are fastened to the Z-girts using minimum Type-S #8 by 3/2 in. long self-tapping pan-head screws spaced 12 in. OC. 2 Vertical or horizontal cladding shall have no opening between adjacent claddings. Once installed vertically or horizontally fastened on one edge with the

opposite edge interlocked to the adjacent cladding edge. Cladding fasteners are a minimum Type-S #8 by ³/₄ in. long self-tapping pan-head screw. ³ Hat Channels shall be made of No. 18 Gauge galvanized steel. Hat Channels may be vented or unvented. Hat Channels may be installed vertically or horizontally over the Exterior Wall System spaced with max. 24" OC and fastened at each Z-girt location across the span of Hat Channel using one min. Type-S, #8 by ³/₄ in. long self-tapping pan-head screw on both the upper and lower flange of the Hat Channel.

⁴ Sealant is silicone-based and installed as a bead in typical locations (for moisture control) along all the interfaces between the Closures, Exterior Cladding, Drip Cap, etc. Weep hole openings in the sealant are permitted. Where sealing of vertical joints between adjacent Exterior Cladding panels is required, only 100% silicone sealant is permitted.

⁵Weathering of the intumescent coating is beyond the scope of this review.

TABLE 8 – NFPA 285 COMPLYING EXTERIOR WALL ASSEMBLIES WITH ACCUFOAM CC- HFO IN WALL CAVITY AND ON EXTERIOR SIDE OF WALL ASSEMBLY (Section 3.9 of this report includes additional details) (continued on next page)

Wall Component	Allowable Substitutions					
Interior Sheathing	One layer of minimum 5/8-inch Type X gypsum wallboard.					
Base Wall System (BWS)- Use either 1, 2, 3, or 4	 Cast Concrete Wall. Concrete Masonry Unit Wall. Nominal 2x4 inch or larger Fire-retardant Treated (FRT) wood studs spaced a maximum of 24 inches OC. Openings shall be framed with the same FRT wood studs. Minimum 3¹/₂-inch deep, minimum 20-gauge equivalent thick steel studs spaced a maximum of 24 inches on center. Openings shall be framed with minimum No. 20-gauge steel C-channels matching the depth of the studs. 					
Floor Line Fire-Stopping Use Item 1 for Base Wall Item 3 or Item 2 for Base Wall Item 4 ¹	 One layer of nominal 2x FRT lumber – minimum 1¹/₂ inches thick. Minimum 4-inch-thick 4 pcf mineral fiber (wool) safing insulation (friction fit or installed with Z-clips). 					
Cavity Insulation Use any Item 1-5 ³	 None Any noncombustible insulation per ASTM E136. Maximum 3¹/₂-inch thickness of Accufoam CC-HFO within any approved stud cavity. Fiberglass batt insulation (faced or unfaced). Mineral fiber insulation (faced or unfaced). 					



Originally Issued: 03/21/2014

Revised: 04/29/2025

Valid Through: 03/31/2026

	1. One layer of ⁵ / ₈ -inch-thick Type X exterior type gypsum sheathing.				
Exterior Sheathing	2. One layer of ½-inch thick glass mat exterior gypsum wallboard.				
Use Item 1, 2, or 3	3. One layer of ⁵ / ₈ -inch-thick Type X Gypsum Wallboard.				
Exterior Insulation	3 ³ / ₄ -inch-thick maximum Accufoam CC-HFO coated with No Burn Plus ThB (20 mils WFT) ^{1,4}				
	1. Brick – Nominal 4-inch clay brick. Standard brick ties/anchors installed 24 inches o.c. (max) vertically on				
	each stud.				
	2. Concrete – minimum 1-inch thick – open or non-open joint.				
	3. CMU – minimum 1-inch-thick – open or non-open joint.				
Exterior Cladding ²	4. Stone Veneer – minimum 1 inch thick – open or non-open joint.				
	5. Terracotta Cladding – minimum 11/4 inches thick (solid or hollow) using any standard open or non-open				
Use any items 1-18	joint installation technique such as shiplap.				
The air gap shall not exceed 2.67	6. Stucco – $\frac{3}{4}$ inch minimum exterior cement plaster and lath – open or non-open joint				
inches between the cladding and	7. Aluminum cladding – 0.08-inch minimum thickness – open or non-open joint.				
insulation.	8. Steel cladding – 0.0149-inch minimum thickness – open or non-open joint.				
	9. Copper cladding – 0.0216-inch minimum thickness – open or non-open joint.				
Panel claddings may use vertical	10. Zinc cladding – 0.104-inch minimum thickness – open or non-open joint.				
or horizontal Z girt attachment.	11. Terreal Zephir Evolution Rainscreen System (or similar terracotta), minimum 9/16-inch thick – open or non-				
Panel claddings may be vertical	open joint.				
or horizontal.	12. ¹ / ₄ -inch minimum fiber cement cladding – open or non-open joint.				
	13. SwissPearl Carat Panels – 0.315-inch minimum thickness – open or non-open joint.				
	14. One-coat Stucco – 3/8-inch minimum exterior cement plaster and lath- open or non-open joint.				
	15. Thin brick adhered (with noncombustible mortar) to stucco base ³ / ₄ -inch minimum – open or non-open joint.				
	16. FunderMax M.Look Panels – ¼-inch thick (min) – open or non-open joint.				
Opening Detail	The window header, jambs sill, and other openings are completely covered from interior gypsum wallboard to exterior cladding with minimum No. 20-gauge aluminum flashing.				

For SI: 1 mil = 0.0254 mm, 1 inch = 25.4 mm; 1 lb/ft³=16 kg/m³

¹ Fireblocking shall comply with Section 718 of the IBC and thermal barrier material requirements shall be met for BWS 1 and 2, as required by specific wall construction details when combustible concealed space is created on the exterior side of the exterior wall assembly.

² Combustible exterior wall coverings shall be installed in accordance with the manufacturer's installation requirements.

³ Minimum ¹/₂-inch gypsum board on the interior side to protect the spray foam insulation.

⁴ Weathering of the intumescent coating is beyond the scope of this review.

TABLE 9- NFPA 285 COMPLYING EXTERIOR WALL ASSEMBLIES (Section 3.9 of this report includes additional details)					
Wall Component	Material				
Interior Gypsum	One layer of minimum 5/8-inch Type X gypsum wallboard installed using #6 x 1 ¹ /4-inch-long bugle head screws spaced 8 inches on center around the wallboard perimeter and 24 inches in the field				
Base Wall	Min. 20 Gauge, 1.5 in. x 3 ⁵ / ₈ in. deep steel studs fastened to 3-5/8-inch deep, No. 20-gauge galvanized steel track at 24 inches on center. The studs were connected to the track with one #6 x ½-inch long self-drilling, pan head faster per stud flange.				
Floor Line Firestopping	Minimum 4-inch-thick, 4 pcf mineral fiber (wool) safing insulation in each framing cavity (thickness to match framing depth), at each floor line.				
Cavity or Interior Insulation ³	BASF WALLTITE MAX Closed Cell Spray Foam Core applied directly to the inside face of the exterior sheathing within the cavities created by the galvanized steel studs at 3 ⁵ / ₈ -inch maximum thickness.				
Exterior Sheathing ¹ / ₂ -inch-thick exterior gypsum board installed on the exterior side of the frame using #6x1 ¹ / ₄ -inch-long bugle head screws wi spacing of 8 inches around the board perimeter and 24 inches in the field.					
WRB over Sheathing Sensershield RS Vapor Permeable Air/Water Resistive Barrier Membrane installed to the exterior sheathing at a n 12 wet mils. 6-inch deep Strogirt z-girts are installed oriented horizontally with a maximum spacing of 30 inches or					
WRB over Exterior Insulation	None				
Exterior Insulation	Walltite MAX closed cell spray foam applied to the exterior sheathing within the cavities created by the Z-girts and over the Sensershield RS Vapor Permeable Air/Water-resistive Barrier, allowing for a nominal 2-inch cavity. No-Burn ThB Spray Seal intumescent coating shall be applied at a nominal WFT of 15 mils over the cavity insulation. ^{1,4}				
Exterior Cladding ²	Alucobond Plus aluminum composite panels (4 mm nominal thickness) installed to the Strongirt Z-girts, with ACM Byrne/MetalBond 200 Series hardware. The wall assembly incorporated a vertical joint at the centerline of the window opening. Horizontal seams were located approximately 24 inches and 84 inches above the top of the window opening,				
Window Perimeter	Minimum 0.04-inch aluminum flashing, applied around the window opening perimeter of the wall with a minimum 2-inch leg on the interior face of the wall.				

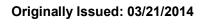
For SI: 1 mil = 0.0254 mm, 1 inch = 25.4 mm, 1 lb/ft³=16 kg/m³

¹ Fireblocking shall comply with Section 718 of the IBC and thermal barrier material requirements shall be met for BWS 1 and 2, as required by specific wall construction details when combustible concealed space is created on the exterior side of the exterior wall assembly.

² Combustible exterior wall coverings shall be installed in accordance with the manufacturer's installation requirements.

³ Minimum ¹/₂-inch gypsum board on the interior side to protect the spray foam insulation.

⁴ Weathering of the intumescent coating is beyond the scope of this review.



UES

®

Revised: 04/29/2025

Valid Through: 03/31/2026

NO-BURN® PRODUCT APPLICATION CERTIFICATE

Address			Lot	#	Cit	у	State	Zij
DESCRIP [.]	TION AND USE OF B	UILDING:						

Motsture Meter Reading (Max % Noted in Tables <u>4</u> or <u>5</u>)	Temp Reading (⁰F)	Describe Area Treated	Size of Area Treated (Footprint Sq. Ft.)	Product Applied	I-joist (Series, depth, and OC spacing)	Qty. (Wet film thickness and total gallons applied)	Date Applied

Certified Applicator Signature

Date of Service

FIGURE 2